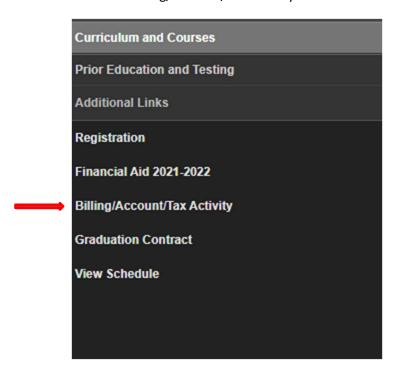
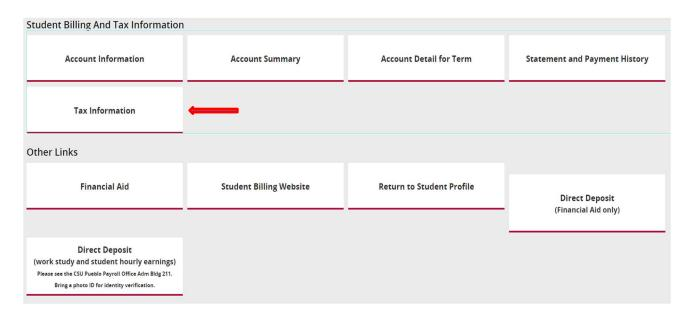
## Instructions to Obtain the 2023 1098-T Tax Form


- Please visit student PAWS account at <a href="https://www.csupueblo.edu/current-students/index.html">https://www.csupueblo.edu/current-students/index.html</a>
- On the main menu on the left click "Billing/Account/Tax Activity"



• Click the box entitled "Tax Information"



- Click "Select Tax Year" then select "2023" in the dropdown
- After selecting "2023" the 1098-T will display below with other available details
- The printer icon can be used to print the form



## FAQ

- 2021 and 2022 1098-t forms are still available on the Heartland ECSI website
- If you graduated in 2023, you can still access PAWS with the same credentials or resetting your password
- DUO access is required, if you are not set up on DUO, please refer to <a href="https://www.csupueblo.edu/duo-two-factor-authentication/index.html">https://www.csupueblo.edu/duo-two-factor-authentication/index.html</a> for set up instructions or reach out to the IT team with any issues
- CSU-P Tax ID Number (TIN) = **84-0517947**
- If you have any questions please reach out to the Student Billing team
  - o csup studentbilling@csupueblo.edu
  - o 719-549-2181